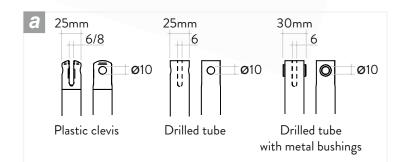
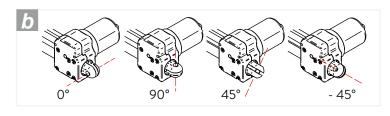
## Linear actuators

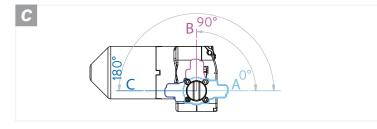
# LM35 04

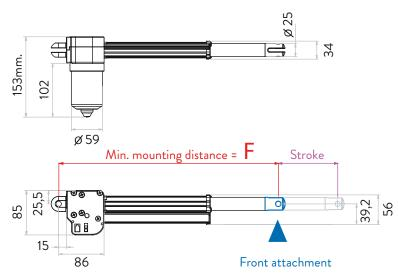












### MAIN FEATURES

- Maximum load push/pull: 6000N/5000N
- Speed : from 2 to 30 mm/sec.
- Mounting dimensions: 140mm. + Stroke
- Stroke: from 30 to 568mm. (with Minimun mounting distance)
- Adjustable limit switches

#### TECHNICAL DATA:

- Duty cycle: 2 min. ON and 5 min.OFF
- Weigth: 1750 gr. (approssimative)
- IP protection: IP30
- Housing: Aluminum anodized / Black plastic

а

C

- Tube: Zinc plated Ø 25mm.
- Spindle Ø 16mm.
- Front attachment
- Rear attachment **b**
- Microswitches housing orientation
- Third microswitch

#### DIMENSIONS:

Front attachment	F
Plastic clevis	177mm
Drilled tube	152mm
Drilled tube with metal bushings	140mm